



Flexible and comprehensive enhanced next generation professional Digital Modular Matrix (DMM+) for Commercial, Education and Residential use



Description

The MDXE-36x36 is a professional flexible Digital Modular Matrix (DMM+) capable of selecting between 36 different devices to 36 displays. Seamless switching together with output video scaling provides a professional image selection with the option of creating a multi-display Video Wall.

Connectivity to the matrix is via eighteen slots each capable of accepting 4-way modular input and output cards catering for a wide range of signal formats. Fully HDCP compliant and incorporating enhanced EDID management the **MDXE-36x36** matrix is ideal for many multichannel signal switching and distribution for Commercial, Educational and Residential solutions. Compact 7U 19" rack mounting chassis makes for ease of installation

DESIGN

INNOVATE

ORIGINATE

+44 (0) 1306 628264



DESCRIPTION - GENERAL

The DMM+ range of audio-visual (AV) matrices offer a complete solution for switching and distribution of the most common AV signal types and standard connectivity.

Differing signal types can be accommodated by the use of a modular construction. Removeable horizontal blades can be inserted or exchanged allowing inputs and outputs to be expanded in groups of 4 up to the maximum chassis size available. A variety of different blades are presented including: HDMI, DVI, HDBaseT, 3G-SDI and fibre options together with an analogue card capable of accepting RGBHV, YPrPb, Y/C and PAL/NTSC.

All input signals types are converted to an internal standard format allowing the flexibility of conversion to any output signal format. The conversion in an internal co-timed format provides a seamless switching feature allowing images to be changed without frame rolls or the need to go to black. Each output blade has a individual internal scaler allowing every output image to scale to the native resolution of the connected display for a more professional presentation.

Chassis' are available in sizes of 8x8, 16x16, 36x36, 72x72 through to 144x144. Each chassis is supplied with a quantity of empty slots capable of housing a number of 4 way input/output blades, depending on the maximum size of the matrix. The chassis can be partially populated helping match the installation and budget requirements.

All the matrices encompass comprehensive methods of control including IP, an internal web browser, RS232, remote panel and front panel buttons with LCD display.

The DMM+ range now incorporates the VMX Videowall processor technology which allows a number of output blades to be grouped together to form a multi display video mosaic or wall. This feature is available for the HDBT, DVI, 3G-SDI and fibre output cards.

Control signal routing is offered as standard allowing infrared and RS232 signals to be selected independently between the HDBaseT inputs and outputs. The signals can be connected via the blades directly or through the connected appropriate transmitters and receivers.

To aim ease of installation and improve power efficiency and heat dissipation, powering of the transmitters and receivers is achieved through the Cat 6/6A cable. DC power is sent via common mode connection across the 4 differential pairs of the network cabling.

For matrix sizes of 36x36 and larger there is the option of a dual redundant power supply. These are hot swapping, removeable units installed at the rear of the unit and connected by an additional IEC mains lead. Ideal for mission critical applications like command and control centres and disaster recovery vehicles.

Embedded multi-channel audio from the source device is routed along with the video signal but can be swapped with a locally generated signal and inserted via the HDMI or DVI blade. Similarly embedded audio is transmitted inside the output video signal but is also available as a stereo analogue signal on the HDMI and DVI output blades.

A preview card is also available as an output blade option. This features a streamed MPEG signal capable of displaying a composite of up to 4 input images. By using a streamed signal, remote monitoring of the matrix and the source devices is possible, ideal for inaccessible locations and in particular boats and yachts.



	(MA/5)											(CURVED)											
•	💂	0 	: 🖫		•					2							ol <u>k</u>						
•		0 1 A 60 157	: .		•									ĩ I		11-1-1							
•			: 🖫		:			-		:			IIII	ĩ L		1-1-1	n L						
•			: 🚍		:					2				i L									
	ļ	-	: 5		: 5					2				i L			n E			m E			
20			: 5		:									ñ .		114	HIL.		**************************************				
10							III			4-1E -			2										10
: 0	Ö	0	0	0	0		9	٥	0			-	2										.0
: 0		.	<u>ی</u> ا ه	.	<u>ي</u> ۹	د		۰	.	<u>ار ا</u>	1	Ö	0		0	0	1	0	0		0	0	10
•	MEXE-39636+ SEAMLESS MODULAR HYBRID & VICEO WALL MATRIX SYS								том	1			ñ	Ę			-1					ŀ	(co
												Smart-e					Smart-				rt-e	e	
	B					O E <u></u>						•						•					
				_					_														

smart-e.co.uk

www.smart-e.co.uk






DESCRIPTION - FEATURES

Video image processing

Video processing output blades are available for 1080p (4-way) and 4K30 (2-way) resolutions. The signal source can freely create windows, PIP (Picture in Picture), roaming, and zoom effects on the video wall. Additionally, vertical sync technology guarantees synchronized and smooth display of high-speed moving images across all spliced screens, along with customizable resolutions for individual LED screens.



Seamless switching technology

Utilizing full digital splicing switching technology, this system guarantees seamless switching with no black screens, no flashing, no fragmentation, and no static images. It supports arbitrary switching between 2K and 4K signals and employs a 4:4:4 full frame rate graphics processing algorithm, achieving a delay as low as 0 ms.

Signal source management

The input source image can be partially cropped to create a new video source, allowing for station logo display. Users can overlay images on the signal source or customize text in any language or font. Additionally, there is a setting for outputting a test image.



IPC decoding

Support for mass IPC signal access allows a single card to decode up to 100 IPC signals simultaneously on the screen. With unified IPC management, users can easily drag IPCs directly from the software interface onto the video wall.

Intelligent banner

Create a large-screen banner by customizing the welcome slogan or uploading images. You can modify the banner's color, font, size, position, and other details, as well as display the real-time clock.

Background image

Upload a local HD image as the background without impacting the number of window layers. There's no data loss when the power is turned off, and it automatically recovers upon power restoration.

DESIGN

INNOVATE

ORIGINATE





DESCRIPTION - FEATURES



Dual control cards: master & backup

Optional dual control cards, consisting of one main and one standby, ensure the system operates reliably and stably.

Automatic signal backup

Automatic backup function for all input and output signals. In the event of a signal interruption, the processor will intelligently detect, assess, and automatically switch to ensure seamless operation.





Monitoring alerts

The system monitors the status of each module and can proactively issue alerts and notifications in the event of equipment failure.

Visual operation of multi-terminal

Signal visualization preview: This system enables visualization, movement, and touch-based management across any PC, mobile phone, or tablet, with multiple operation terminals controlled and synchronized simultaneously.





www.smart-e.co.uk

Input signal full preview Provides a web interface and software for visual preview of all input signal sources and real-time monitoring of spliced large-screen content. Additionally, it supports HDMI echo cards for hardware-based monitoring of the spliced large-screen content via a connected monitor.

DESIGN



Modular hardware architecture

The hardware modularization allows for flexible hybrid plug-in of input and output cards, enabling online maintenance and expansion. It features hotpluggable fans for easy replacement and includes redundant power supplies for added reliability.



smart-e.co.uk

+44 (0) 1306 628264



DESCRIPTION - FEATURES

Multi-device intelligent control

The system is able to send control commands to third-party devices, enabling operations such as switching large screens, raising or lowering curtains, and more.



IP Camera decoding - MDXE-IP2-IPC



- Provides 2 x independent RJ45 inputs
- Protocols: RTP, RTSP, RTCP, TCP, UDP, ONVIF
- Others: G711a, G711u, G726 & ADPCM
- Max resolution 4K@30Hz
- Multiple split screen view

IP input card

The MDXE-IP2-IPC blades allow a direct connection to the matrix from various IP sources. The blade is ideal for interfacing to IP cameras in security applications. Video feeds can be viewed as multiple split screens as 1, 4, 9, 16 or 25 separate images as a mosaic.



DESIGN

INNOVATE

ORIGINATE

smart-e.co.uk

www.smart-e.co.uk

+44 (0) 1306 628264





DESCRIPTION – FEATURES





- Provides 2 x independent RJ45 outputs
- Quad screen split image
- Resolutions: 1080p@30Hz or 720p@60Hz

Preview input source

The MDXE-PVW blade allows the monitoring of every input. Each source can be scrolled through prior to selection to the quad preview display. The preview video is available through an IP stream on an Ethernet port



KVM management

A single mouse and keyboard can control multiple computers, with the ability to switch between systems remotely using the keyboard



specifications are subject to change without notice

smart-e.co.uk

DESIGN

INNOVATE

ORIGINATE

www.smart-e.co.uk

+44 (0) 1306 628264

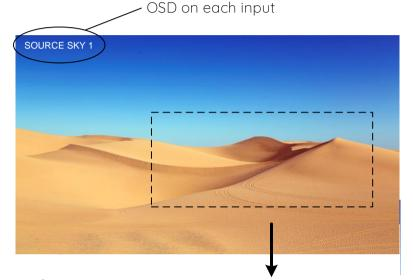




NEW FOR MDXE RANGE

On Screen Display (OSD) for inputs

Input blade features include the ability to add an onscreen display to each individual input. Characters can be superimposed on the incoming video with the ability to change the text colour and background. The position can also be altered together with the facility to have the text move either forward or backward.



Input Image cropping

Each input video source can be cropped. Any portion of the image can be selected with X.Y coordinates and then scaled up to the appropriate resolution.



Output text and image

www.smart-e.co.uk

Each video wall output blade can provide a number of new features expanding the use of the system to other important applications. An additional image can be uploaded and stored locally for each output background. This image is in addition to the number of window layers available. Scrolling text with banner can be added to each output including the ability to adjust the colour, size, speed and direction of the text. Lastly system time and date stamp can be added to the image with position and size adjustable.



smart-e.co.uk

DESIGN

INNOVATE

ORIGINATE

+44 (0) 1306 628264

- noning subtities







TECHNICAL SPECIFICATION

Video – Digital Connectors

Signal type Standards Maximum data rate Maximum pixel clock Resolution range - DTV Resolution range - PC Frame rate Gain Formats Colour space Clock jitter Rise time Fall time Maximum transmission delay Signal strength TMDS signal level Impedance Maximum DC offset Maximum input cable length Maximum output cable length

4 x HDMI (Type A) input and outputs 4 x DVI-D 4 x CAT 6 for HDBaseT 4 x HD15S for RGBHV/YPrPb/CV 4 x BNC for 3G-SDI HDMI - TMDS HDMI 1.3a. HDCP 1.3 2.25Gbps per colour 340MHz Max 1920x1080 @60Hz 36 bit colour depth Max 1920x1200 @60Hz 24 bit colour depth 24, 25, 30, 50 & 60 Hz 0 dB RGB and YCrCb 4:2:2 & 4:2:0 <0.15T bit <0.3T bit (20-80%) <0.3T bit (20-80%) 5ns (+/- 1ns) TMDS +/- 0.4V pk-pk 2.9V - 3.3V 50R 15mV 15m 24 AWG 15m 24 AWG

Audio – Digital

Standards Maximum audio channels Maximum sample rate per channel Sample size Audio - Analogue Standards

Bandwidth

Power

AC Voltage AC frequency Power consumption Operating temperature Storage temperature Relative humidity Chassis size Chassis dimensions Product weight MTBF

Embedded within the HDMI signal, SPDIF 8 192 kHz 16-24 bits

Stereo - unbalanced 20 - 20 kHz

100-230 VAC 50/60 Hz 13.5W (max)/1.2W (standby) 0-40 degrees C -20-60 degrees C 20-90% 7U 19" rack mounting 440x394x311mm 15Kg 30,000 hours

smart-e.co.uk

DESIGN

INNOVATE

ORIGINATE

www.smart-e.co.uk +44 (0) 1306 628264





TECHNICAL SPECIFICATION

Control - RS232

Connector Signal type Signal level Baud rate Data bits Stop bits Parity Pinout

Control – Ethernet

Connector Protocol Control rate

Control – IR

Connector Signal type Signal bandwidth

Cat cable connectivity

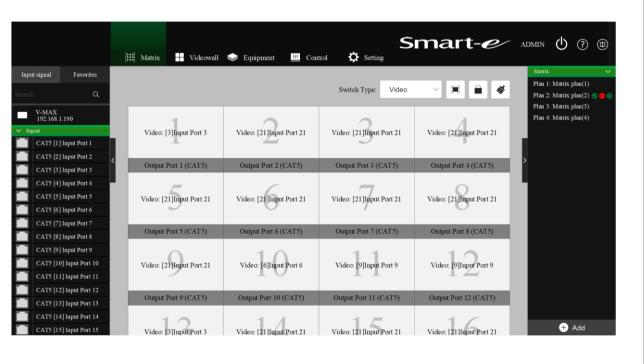
Number of cables Connectors Termination standard Cable requirements Cable recommendations Transmission distance D9 Full duplex +/- 5V 115200 8 1 None 1-RX, 2-0V, 3-TX

RJ45 female TCP/IP Adaptive 10M/100M full or half duplex

3.5mm mini-jack socket Full duplex (via 2 connections) 20-60KHz

1 x Cat 6/6A screened twisted pair cables 1 x female screened RJ45 connectors per unit TIA/EIA T568B Solid conductor, 24 AWG or better 400 MHz bandwidth STP (shielded twisted pair) 100m shielded twisted pair CAT 6 or CAT 6A

WEB BROWSER



specifications are subject to change without notice

smart-e.co.uk

DESIGN

INNOVATE

ORIGINATE

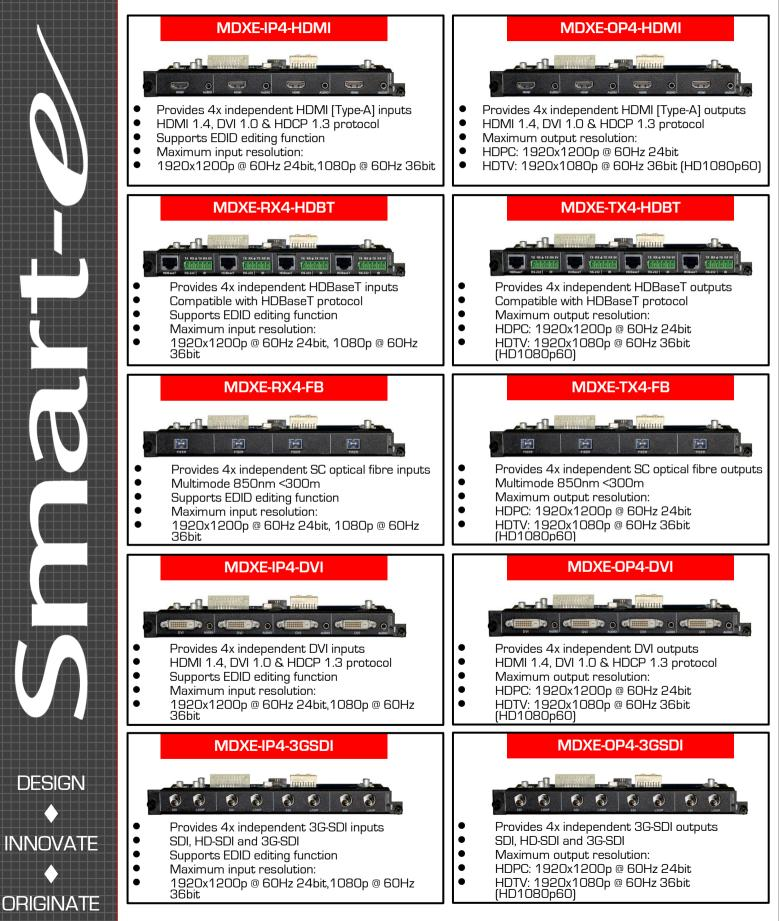
www.smart-e.co.uk

+44 (0) 1306 628264





SEAMLESS INPUT & OUTPUT BLADES

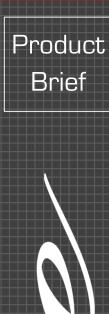


specifications are subject to change without notice

smart-e.co.uk

www.smart<u>-e.co.uk</u>

+44 (0<u>) 1306 628264</u>





SEAMLESS INPUT & OUTPUT BLADES



SPECIAL FUNCTION BLADES

IP Camera decoder

Input signal preview



- Others: G711a, G711u, G726 & ADPCM
- Max resolution 4K@30Hz
- Multiple split screen view

MDXE-PVW nh.

- Provides 1 x independent RJ45 output
- Monitoring of all inputs
- Quad screen split image
- Resolutions: 1080p@30Hz or 720p@60Hz
- Outputs via streaming Ethernet protocol

DESIGN

INNOVATE

ORIGINATE

specifications are subject to change without notice

smart-e.co.uk

www.smart-e.co.uk

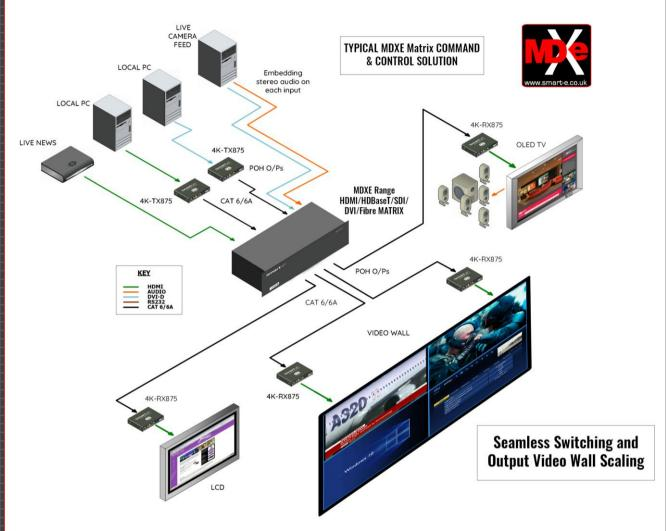
+44 (0) 1306 628264

Product Brief

MDXE-36x36 Digital Modular Matrix Combined Matrix and Video Wall



SEAMLESS SWITCHING APPLICATION DRAWING



REAR VIEW



DESIGN

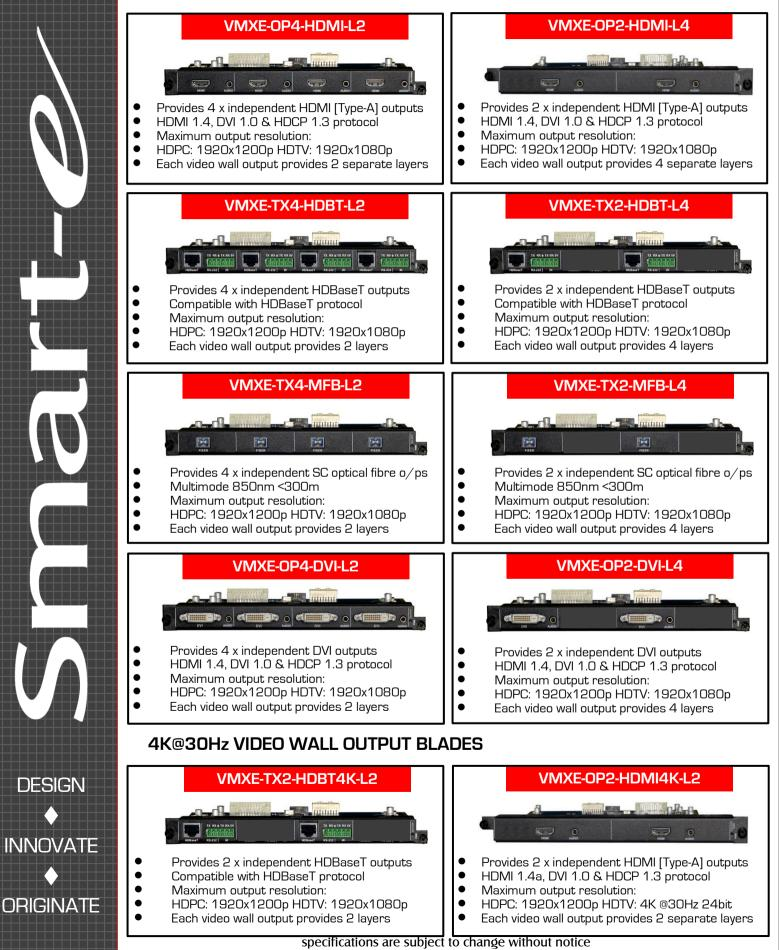
INNOVATE

ORIGINATE





VIDEO WALL OUTPUT BLADES



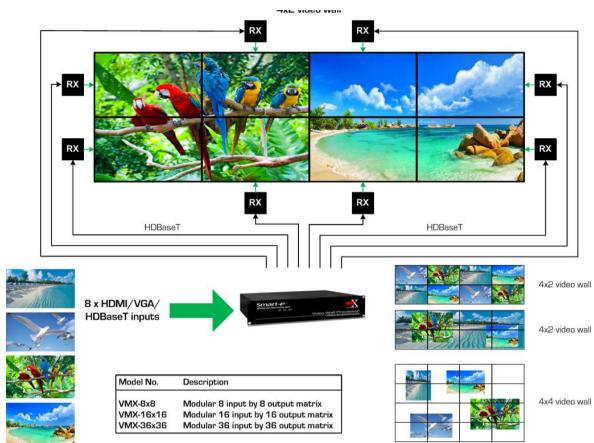
+44 (0) 1306 628264

Product Brief

MDXE-36x36 Digital Modular Matrix Combined Matrix and Video Wall



VIDEO WALL APPLICATION DRAWING



MDXE PANEL DRAWINGS



smart-e.co.uk

DESIGN

www.smart-e.co.uk

+44 (0) 1306 628264